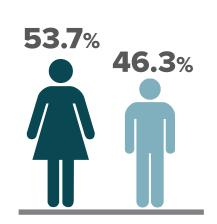
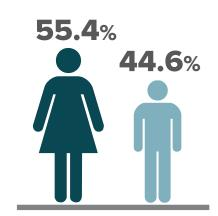


STAFF: 6,998

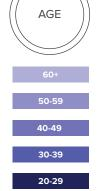
STUDENTS: 29,343



71% of Manual staff are **women** compared to 34% of Teaching & Research academics.



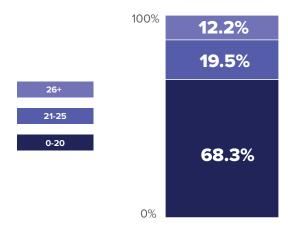
85% of Psychology students are female, compared to 18% in Electrical Engineering, **Electronics &** Computer Science.



GENDER

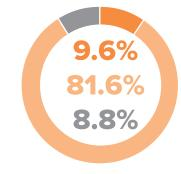


The average age of our workforce is 42 years old.

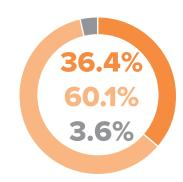


Only 2% of **Undergraduate** students are aged 26 or over when they start ther course.






672 staff identified as Asian, Black, **Mixed** or from another **Minority** Ethnic Background.




10.669 students identified as Asian, Black, Mixed or from another **Minority Ethnic** Background.





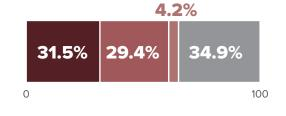
Our staff come from 96 countries and territories from around the globe.



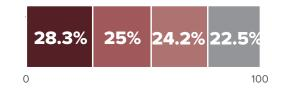
Our students come from 132 countries and territories from around the globe.







2202 staff told us that they do not have a religious belief.



14,437 students told us that they **had** a religious belief.



4.5%

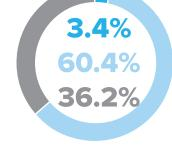
316 members of staff disclosed a disability with Long **Term Illness** being the most common.

10.3%

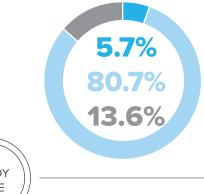
2848 students disclosed a disability with a **Specific Learning Difficulty** being the most common.

SEXUALITY





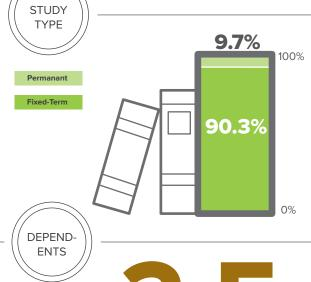
241 staff told us they identified as being Lesbian, Gay, Bisexual or an Other sexuality



1676 students told us they identified as being Lesbian, Gay, Bisexual or an Other Sexuality.

CONTRACT TYPE 28.3% 32% Part-Time Full-Time 68% 71.7%

93% of **Teaching &** Research **Academics** are Full Time, compared to 27% of Manual staff.



98% of Undergraduate, **58%** of Post-Graduate Taught and 87% of Post-Graduate Research **students** study Full-Time.

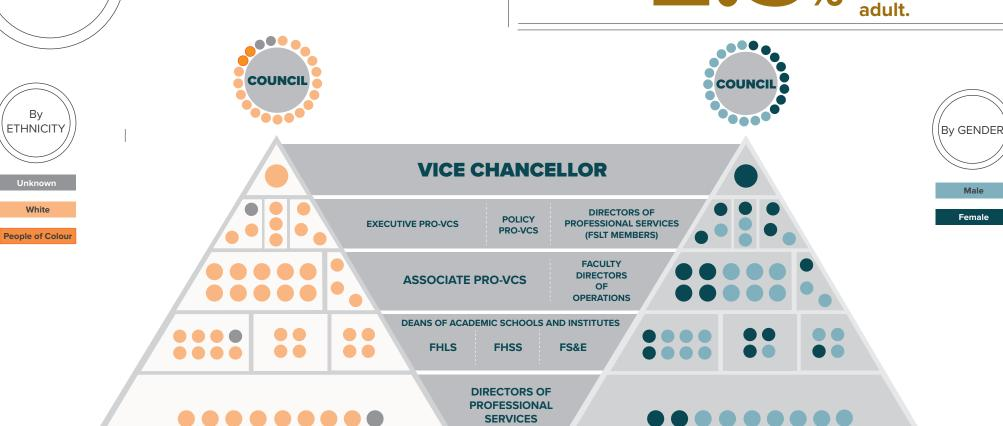
737 students told

dependent child or

use they had a







DEPARTMENTS